IBKRWEBINARS.COM





March 16, 2023

WisdomTree Europe

Thematic Investing: How to Harness the Power of Megatrends in Your Portfolio

Pierre Debru

Head of Quantitative Research & Multi Asset Solutions WisdomTree Europe

Exchange and Industry Sponsored Webinars are presented by unaffiliated third parties. Interactive Brokers LLC is not responsible for the content of these presentations. You should review the contents of each presentation and make your own judgment as to whether the content is appropriate for you. Interactive Brokers LLC does not provide recommendations or advice. This presentation is not an advertisement or solicitation for new customers. It is intended only as an educational presentation.

IBKRWEBINARS.COM





Disclosure:

Options involve risk and are not suitable for all investors. For information on the uses and risks of options, you can obtain a copy of the Options Clearing Corporation risk disclosure document titled <u>Characteristics and Risks of Standardized Options</u> by calling (312) 542-6901.

Any discussion or mention of an ETF is not to be construed as recommendation, promotion or solicitation. All investors should review and consider associated investment risks, charges and expenses of the investment company or fund prior to investing. Before acting on this material, you should consider whether it is suitable for your particular circumstances and as necessary, seek professional advice.

Complex or Leveraged Exchange-Traded Products are complicated instruments that should only be used by sophisticated investors who fully understand the terms, investment strategy, and risks associated with the products. Learn more about the risks here: https://adcdyn.interactivebrokers.com/Universal/servlet/Registration_v2.formSampleView?formdb=4155

Futures are not suitable for all investors. The amount you may lose may be greater than your initial investment. Before trading futures, please read the <u>CFTC Risk Disclosure</u>. For a copy visit interactivebrokers.com.

There is a substantial risk of loss in foreign exchange trading. The settlement date of foreign exchange trades can vary due to time zone differences and bank holidays. When trading across foreign exchange markets, this may necessitate borrowing funds to settle foreign exchange trades. The interest rate on borrowed funds must be considered when computing the cost of trades across multiple markets.

The Order types available through Interactive Brokers LLC's Trader Workstation are designed to help you limit your loss and/or lock in a profit. Market conditions and other factors may affect execution. In general, orders guarantee a fill or guarantee a price, but not both. In extreme market conditions, an order may either be executed at a different price than anticipated or may not be filled in the marketplace.

There is a substantial risk of loss in trading futures and options. Past performance is not indicative of future results.

Any stock, options or futures symbols displayed are for illustrative purposes only and are not intended to portray recommendations.

•IRS Circular 230 Notice: These statements are provided for information purposes only, are not intended to constitute tax advice which may be relied upon to avoid penalties under any federal, state, local or other tax statutes or regulations, and do not resolve any tax issues in your favor.

Interactive Brokers LLC is a member of <u>NYSE FINRA SIPC</u>

Thematic Universe How to Harness the Power of Megatrends in Your Portfolio?

WisdomTree Webinar

Megatrends or Investment Themes



Megatrends

- + Powerful, long-term, transformative changes shaping the world that we live in
- + Represent tectonic shifts with wideranging effects on our societies and way of life
- + Include everything from technological advancements, social-demographic transformations, or the effects of climate change
- + Examples: Climate Change, Rapid Urbanisation, Rising Cyber Dependencies...



Investment Themes

- + Aim to turn megatrends into compelling investment opportunities
- + Can be linked to one or multiple Megatrends
- + Are represented by a group of companies that could respond to one or more megatrends positively

Source: WisdomTree.

How to Harness the Power of Megatrends in your portfolio?



1. Understanding the Thematic Universe: The WisdomTree Thematic Classification

- Provide information on the different trends in the Thematic Universe
- Create peer groups around investment Themes




2. Selecting thematic funds – five criteria to separate the wheat from the chaff

- Address the challenges of selecting thematic funds
- Propose a holistic framework for selecting thematic funds based on 5 building blocks



3. Investing in thematic funds: Finding their rightful place in a portfolio

- Showcase how to use Thematic funds tactically and strategically
- Propose three allocation approaches to fit Thematic funds in a portfolio



Find the white paper on

Source: WisdomTree. 1. ETF stand for Exchange Traded Fund.



Understanding the Thematic Universe: The WisdomTree Thematic Classification

What is a Thematic Fund ?

	What makes a Thematic Fund?	What doesn't make a Thematic Fund?
•	Thematic funds deliver a value proposition based on a potential for growth linked directly to one or more Megatrends	 Thematic funds are not built around sectors, countries or industry groupings
•	Thematic funds invest proactively in a group of stocks that reflect similar values, beliefs or objectives.	 Main value proposition of thematic funds is not based on ESG* screens or exclusions

In the WisdomTree Thematic Classification, a fund can be classified as follows, depending on the number of Megatrends and Investment Themes it is trying to harness:

- + diversified across several Clusters, i.e. trying to harness many Themes at once
- + diversified within one Cluster/Sub-Cluster, i.e. trying to harness a smaller group of Themes
- + focused and specialised i.e. trying to harness one single Theme

Source: WisdomTree. * Definition: Environmental, Social, and Governance

The WisdomTree Thematic Universe

Diversified Thematics							
Technological Shifts		Demographic and Social Shifts		Geopolitical Shifts		Environmental Pressures	
Hyper Connectivity & Digitalisation	Demographic Shifts	Social Shifts	Globalisation	Multi-polarity	Climate Change & Sustainability	Limited Resources	
Cloud Computing	Aging Population	Education	Global Logistics	China's Rise	Decarbonisation	Agriculture	
hina Tech	Millennials & Gen Z	Equality, Inclusion & Diversity		Polarisation	Protect Biodiversity	Natural Resources	
Cybersecurity		Rise of the Middle Class		Rise of Tension	Sustainable Mobility		
Digital Health		Rise of EM Consumer			Sustainable Energy Production		
Digital Infrastructure		Wellness			Sustainable Energy Storage		
Fintech & Digitalisation of Finance					Sustainable Food		
Gaming & Entertainment					Sustainable Cities		
Internet of Things					Sustainable Resource Management		
Metaverse					Extreme Events		
Platforms & Digital Markets						•	
	Hyper Connectivity & DigitalisationCloud Computingnina TechCybersecurityDigital HealthDigital InfrastructureFintech & Digitalisation of FinanceGaming & EntertainmentInternet of ThingsMetaversePlatforms & Digital	Hyper Connectivity & DigitalisationDemographic ShiftsCloud ComputingAging Populationnina TechMillennials & Gen ZCybersecurityDigital HealthDigital HealthFintech & Digitalisation of FinanceSaming & EntertainmentGaming & EntertainmentInternet of ThingsMetaversePlatforms & Digital Markets	sical Shifts Demographic Shifts Social Shifts Hyper Connectivity & Digitalisation Demographic Shifts Social Shifts Cloud Computing Aging Population Education nina Tech Millennials & Gen Z Equality, Inclusion & Diversity Cybersecurity Millennials & Gen Z Equality, Inclusion & Diversity Digital Health Rise of the Middle Class Class Digital Infrastructure Wellness Wellness Fintech & Digitalisation of Finance Miltennials Wellness Gaming & Entertainment Metaverse Wetaverse Platforms & Digital Markets Platforms & Digital Markets Hyper Consumer	Joint Sing Connectivity Demographic Shifts Social Shifts Geopolit Hyper Connectivity Demographic Shifts Social Shifts Globalisation Cloud Computing Aging Population Education Global Logistics nina Tech Millennials & Gen Z Equality, Inclusion & Diversity Cybersecurity Rise of the Middle Class Rise of EM Consumer Digital Health Wellness Wellness Fintech & Digitalisation of Finance Gaming & Entertainment Wellness Internet of Things Metaverse Platforms & Digital Platforms & Digital Artes Artes Artes	gital Shifts Demographic Shifts Social Shifts Geopolitical Shifts Multi-polarity Hyper Connectivity & Digitalisation Aging Population Education Global Logistics China's Rise Cloud Computing Aging Population Education Global Logistics China's Rise nina Tech Millennials & Gen Z Equality, Inclusion & Diversity Polarisation Rise of the Middle Class Polarisation Digital Health Rise of EM Consumer Rise of EM Consumer Rise of Tension Rise of Tension Fintech & Digitalisation of Finance Gaming & Entertainment Wellness Heaverse Heaverse Heaverse Platforms & Digital Markets Politial Hifts Politial Hifts Heaverse Heaverse Heaverse Platforms & Digital Markets Platforms & Digital Politial Hifts Heaverse H	cical Shifts Demographic Shifts Geopolitical Shifts Geopolitical Shifts Environment Hyper Connectivity & Digitalisation Demographic Shifts Social Shifts Globalisation Mutti-polarity Climate Change & Sustainability Cloud Computing Aging Population Education Global Logistics China's Rise Decarbonisation nina Tech Millennials & Gen Z Equality, Inclusion & Diversity Polarisation Protect Biodiversity Cybersecurity Rise of EM Consumer Rise of Temsion Sustainable Mobility Digital Health Rise of EM Consumer Sustainable Energy Production Sustainable Energy Storage Digital Infrastructure Wellness Sustainable Energy Sustainable Energy Storage Sustainable Resource Management Internet of Things Metaverse Platforms & Digital Markets Sustainable Resource	

Social Media & Media

Source: WisdomTree. As of January 2023. Darker shaded boxes, for example 'Cybersecurity' or 'Decarbonisation', have WisdomTree products classified within those themes. FOR FINANCIAL PROFESSIONAL USE ONLY Thematic Universe - How t The WisdomTree Thematic Universe



European ETFs



European Mutual Funds



US and Asian ETFs

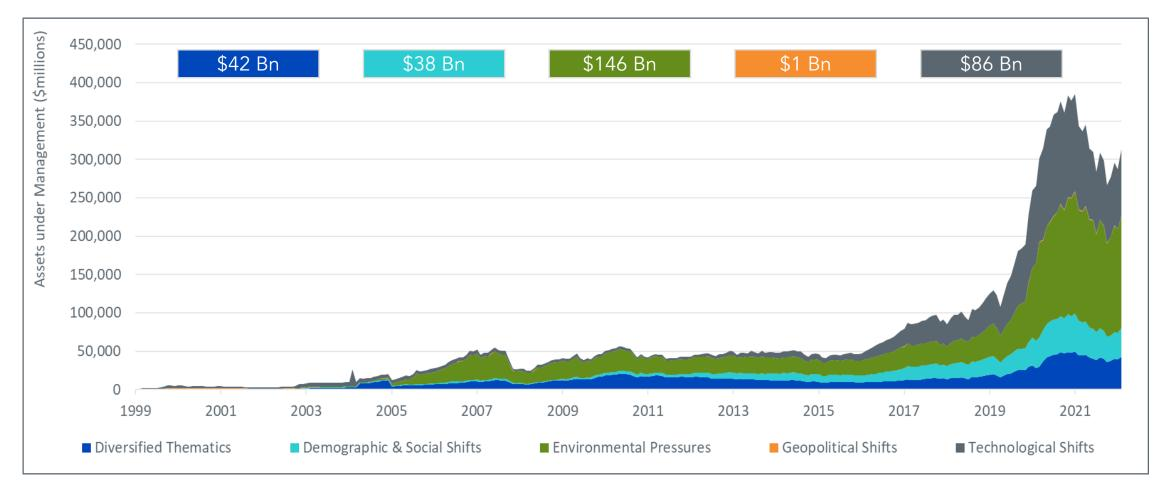
Source: WisdomTree. January 2023.

Using the WisdomTree Thematic Classification

KNOW THE SPACE	Understand the Thematic Universe better Follow long-term evolution of the thematic space		
	Identify short-term trends quicker and more accurately Follow flows and performance of the different Themes THE SP		
MAP THE FUNDS	Create peer groups for the different Themes Benchmark funds' performance versus peers		
Source: WisdomTree.			

FOR FINANCIAL PROFESSIONAL USE ONLY

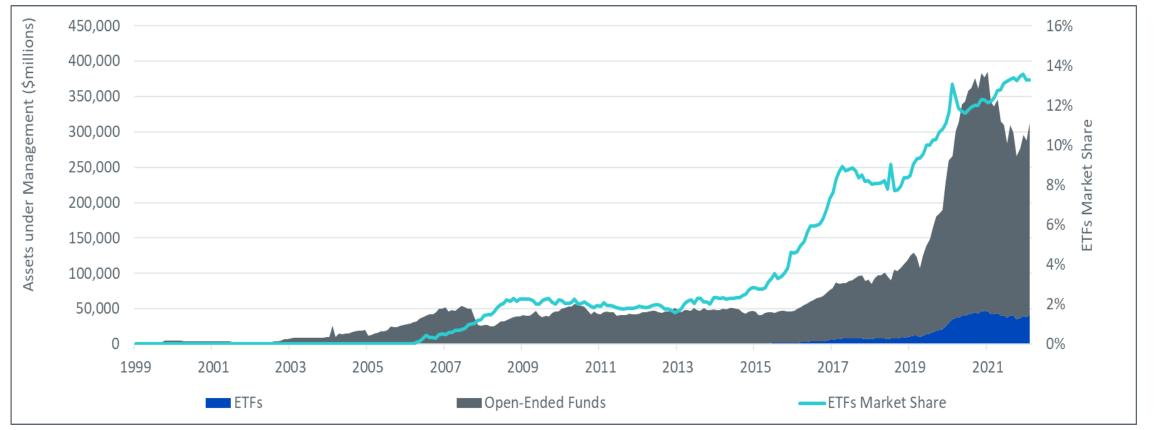
A growing part of the investment landscape



Source: WisdomTree, Morningstar, Bloomberg. From 31st December 1999 to 31st January 2023. In US Dollars. Historical performance is not an indication of future performance and any investments may go down in value.

A growing part of the investment landscape

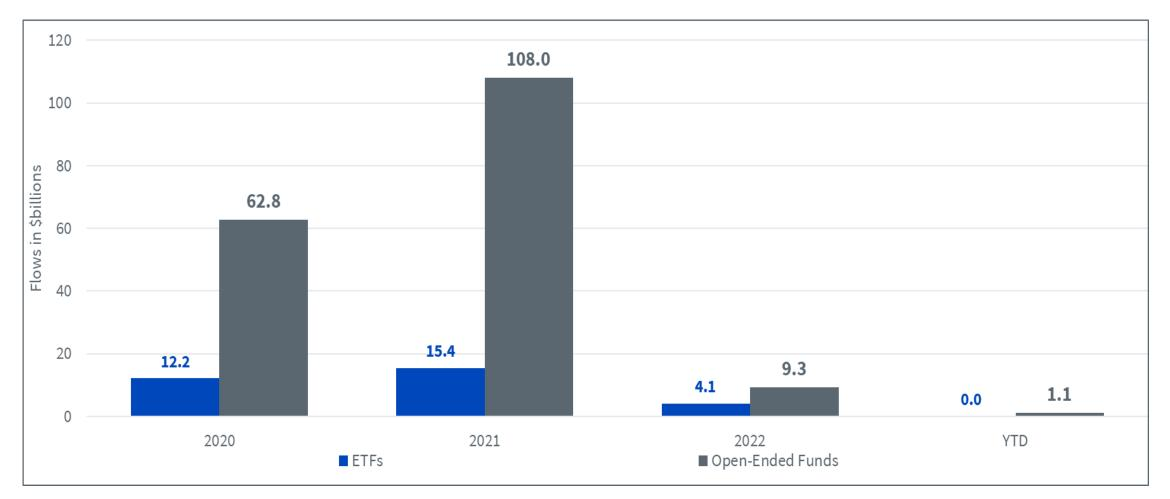




Source: WisdomTree, Morningstar, Bloomberg. From 31st December 1999 to 31st January 2023. In US Dollars. Historical performance is not an indication of future performance and any investments may go down in value.

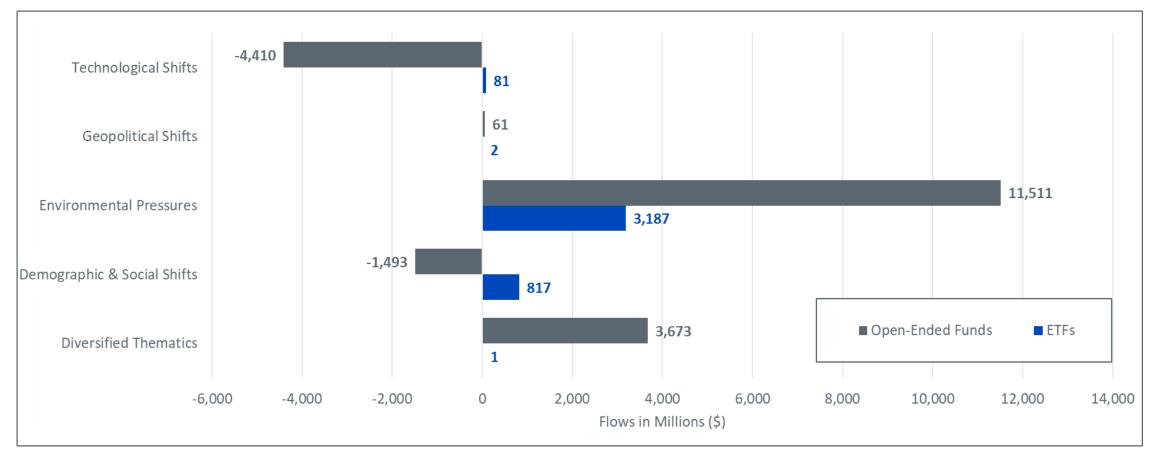
FOR FINANCIAL PROFESSIONAL USE ONLY

Yearly Flows in Europe by Wrappers



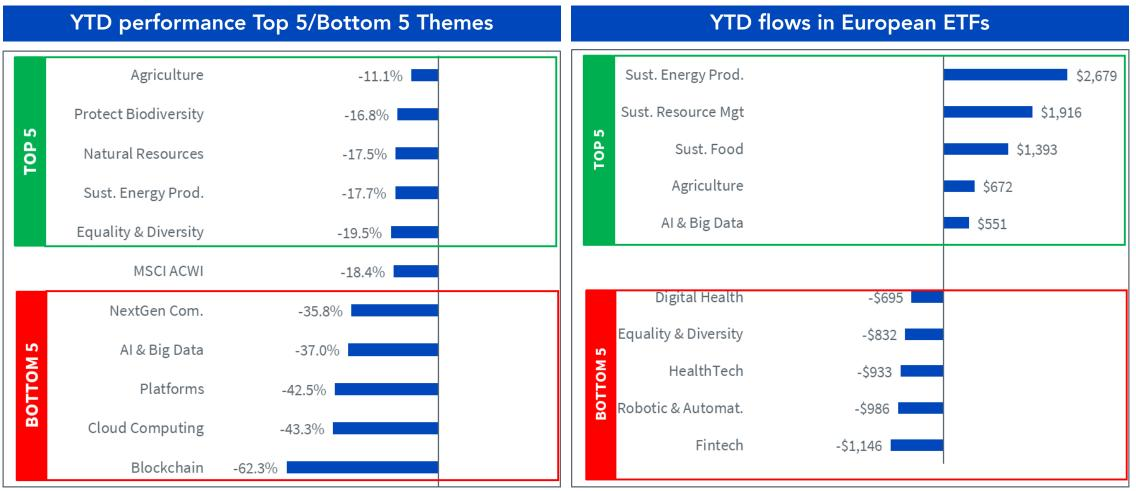
Source: WisdomTree, Morningstar, Bloomberg. Year to Date as of 31st January 2023. In U.S. dollars. See the appendix for more details on the WisdomTree Thematic Classification and the definition of the different Clusters. Historical performance is not an indication of future performance and any investments may go down in value.

2022 Thematic Flows in Europe by Wrappers and by Clusters



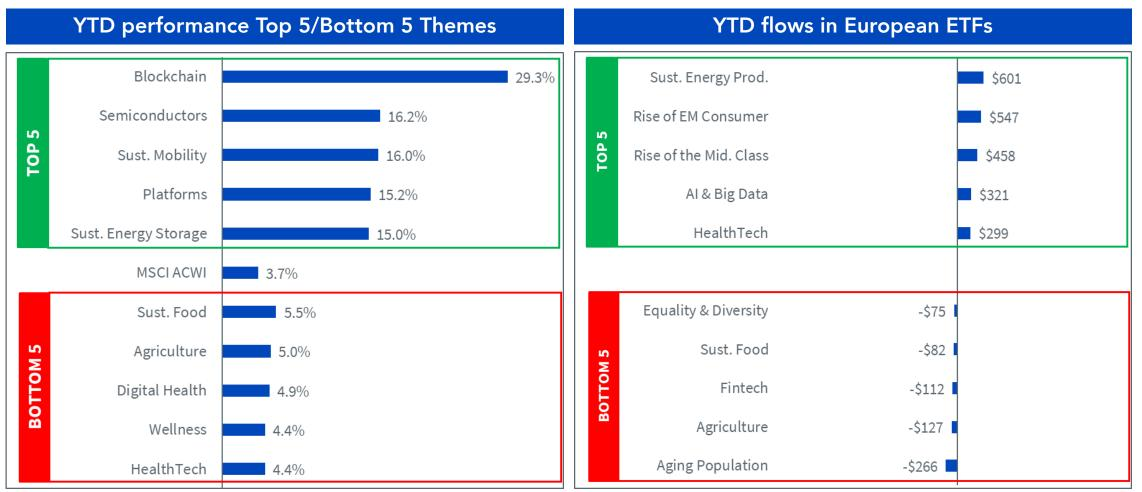
Source: WisdomTree, Morningstar, Bloomberg. Year to Date as of 31st January 2023. In U.S. dollars. See the appendix for more details on the WisdomTree Thematic Classification and the definition of the different Clusters. Historical performance is not an indication of future performance and any investments may go down in value.

The European Thematic Landscape in 2022



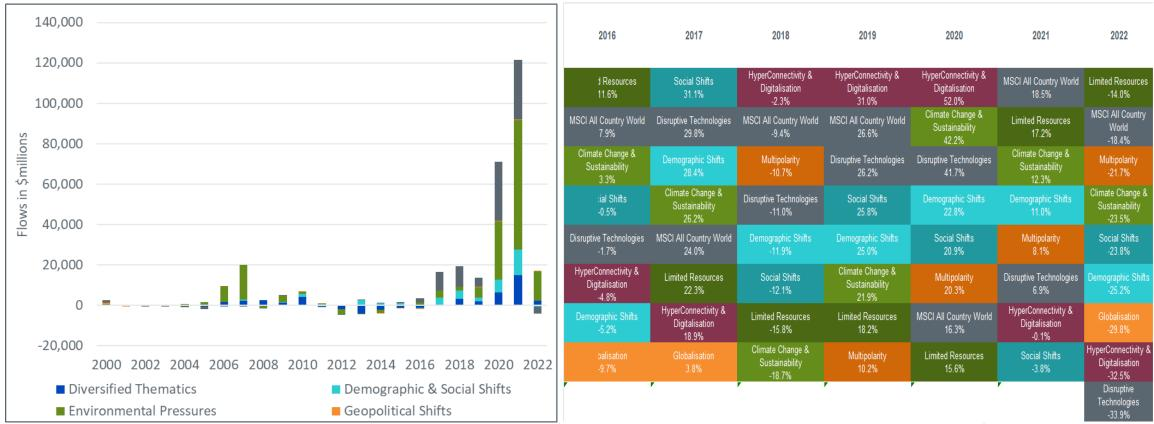
Source: WisdomTree, Morningstar, Bloomberg. As 31st December 2022. See the appendix for more details on the WisdomTree Thematic Classification and the definition of the different Clusters. Historical performance is not an indication of future performance and any investments may go down in value.

The European Thematic Landscape in the first month of 2023



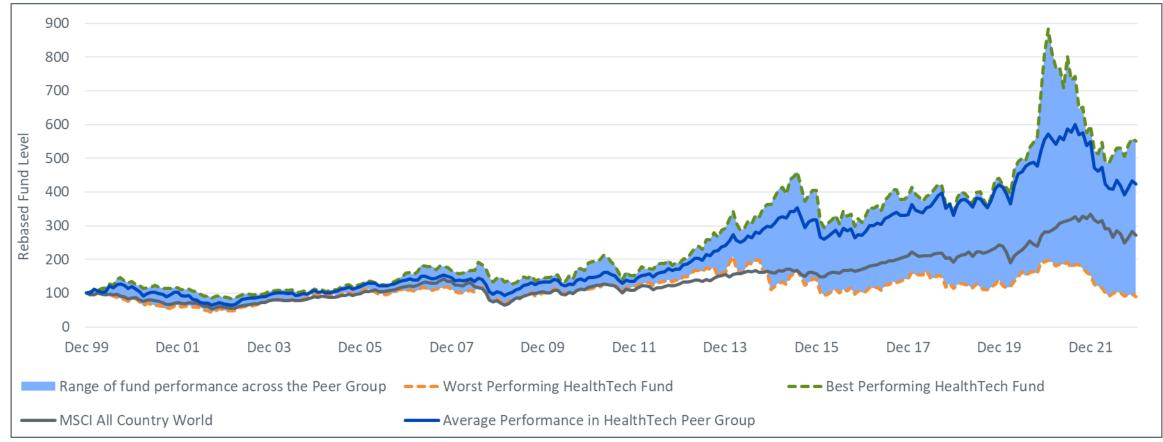
Source: WisdomTree, Morningstar, Bloomberg. As 31st January 2023. See the appendix for more details on the WisdomTree Thematic Classification and the definition of the different Clusters. Historical performance is not an indication of future performance and any investments may go down in value.

Environmental Pressures Cluster continued to drive the bulk of the flows in 2022



Source: WisdomTree, Morningstar, Bloomberg. From 31st December 1999 to 31st December 2022. Performance and Assets under management are calculated in US Dollars. The list of Europe-Domiciled ETFs and Open-ended mutual funds has been compiled by WisdomTree as part of the WisdomTree's own thematic classification. Performance for the different groupings is calculated using the methodology explained in the Appendix. MSCI All Country World stands for the MSCI All Country World net TR Index. **Historical performance is not an indication of future performance and any investments may go down in value.**

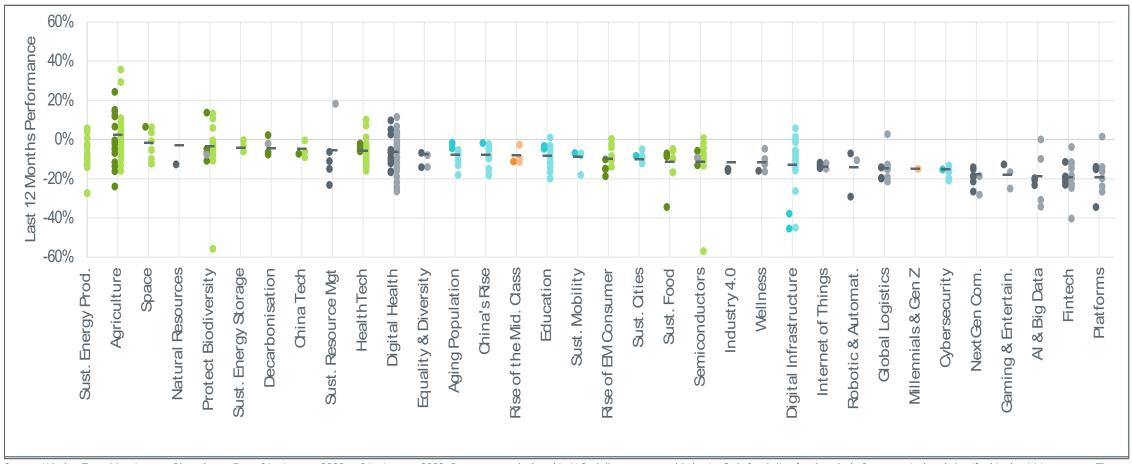
The classification allows to benchmark the space and create peer groups The example of HealthTech



Source: WisdomTree, Morningstar, Bloomberg. From 31st December 1999 to 31st December 2022. Returns are calculated in U.S. dollars on a monthly basis. Only funds live at the time of computation of the graph and launched before December 2017 are considered. Historical performance is not an indication of future performance and any investments may go down in value.

Selecting thematic funds: Five criteria to separate the wheat from the chaff?

Last 12 months performance dispersion was large between themes and within themes



Source: WisdomTree, Morningstar, Bloomberg. From 31st January 2022 to 31st January 2023. Returns are calculated in U.S. dollars on a monthly basis. Only funds live for the whole 3-year period and classified in the 14 investment Themes above are considered. Historical performance is not an indication of future performance and any investments may go down in value.

How to select Thematic ETFs: WisdomTree Approach is Built around 5 Building Blocks

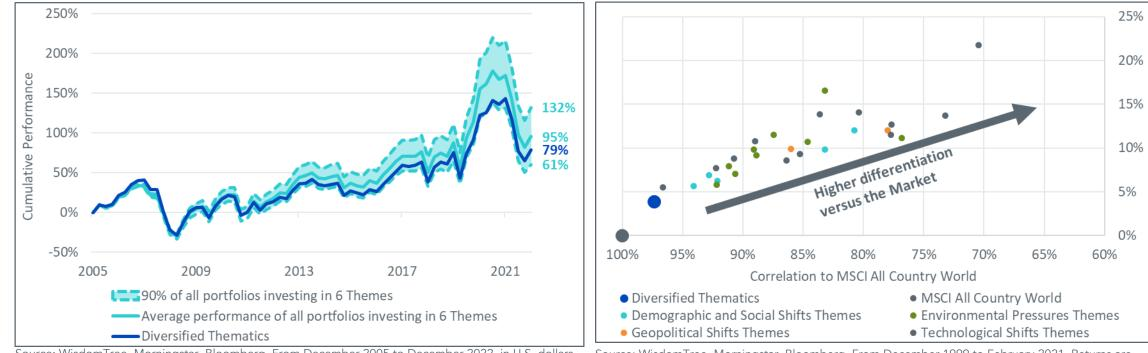


Funds focusing on one Theme only tend to have higher performance potential



Error

Tracking

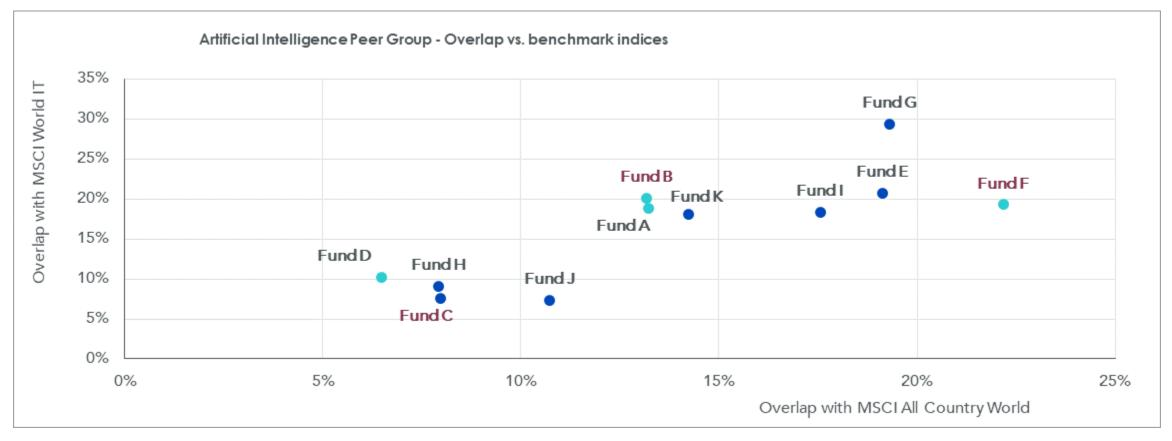


Source: WisdomTree, Morningstar, Bloomberg. From December 2005 to December 2022. in U.S. dollars. This graph represents the cumulative performance of 10,000 simulated portfolios. Each simulated portfolio randomly picks six investment Themes (across three Clusters - Social & Demographic Shifts, Technological Shifts and Environmental Pressures) every quarter. The monthly performance of each simulated portfolio is calculated as the average of each of the six Themes' monthly performance. The monthly performance of each investment Theme is calculated as the average monthly performance of every Europe-domiciled fund live at that point in time and classified in the Theme, as explained in appendix. We focus on the period starting from 2005 and onwards that offers greater diversity in the funds within our Thematic Universe. **Historical performance is not an indication of future performance and any investments may go down in value**.

Source: WisdomTree, Morningstar, Bloomberg. From December 1999 to February 2021. Returns are calculated in U.S. dollars on a monthly basis. The correlation and tracking error is calculated against MSCI All Country World Index only when returns are available for the considered investment Theme. **Historical performance is not an indication of future performance and any investments may go down in value.**

FOR FINANCIAL PROFESSIONAL USE ONLY

Some ETFs and some active funds have high overlap with market-cap indices



Source: WisdomTree, Morningstar, Bloomberg. Holdings data as of 31st December 2020. ETFs are represented by teal markers and mutual funds by dark blue markers. 'Non "expert-driven" funds are indicated by the red colour of the label. The overlap weight is the smallest weight of the common holding within a given fund and a given benchmark.

P

Transparency, Investability, Discipline - vital traits for any successful investment

Transparency

- + Transparency of an investment strategy is an undeniable benefit in light of the fast moving thematic ecosystems. Active strategies have traditionally been less transparent than ETFs.
- + A lack of transparency directly impacts investors' ability to compare different funds to inform fund selection and reduces investors' ability to adapt their portfolios in response to any changes in circumstances.



Investability

- + Portfolio construction expertise and know-how are key to building successful equity strategies, thematic or not. ETF providers have been honing these skills for decades now, offering very liquid, robust, timetested investments.
- + Extreme concentration in a very small number of names or disproportionate ownership of illiquid small caps can be very detrimental to performance.

Discipline

- + Systematic strategies, even expertdriven, are constrained by a methodology and rules, ensuring time consistency of the approach.
- + Without benchmarks, peer groups, or systematic strategy rules and methodology to constrain them, discretionary strategies can easily invest in adjacent Themes or chase performance.

Source: WisdomTree.

An example of an Expert-driven, pure play index on AI



Source: WisdomTree, Bloomberg, Morningstar. 30th November 2018 to 31st January 2023. Returns are calculated in US dollars on a monthly basis. Historical performance is not an indication of future performance and any investments may go down in value.

Expert Partnerships





Investing in thematic funds: Finding their rightful place in a portfolio

Investing in thematic strategies

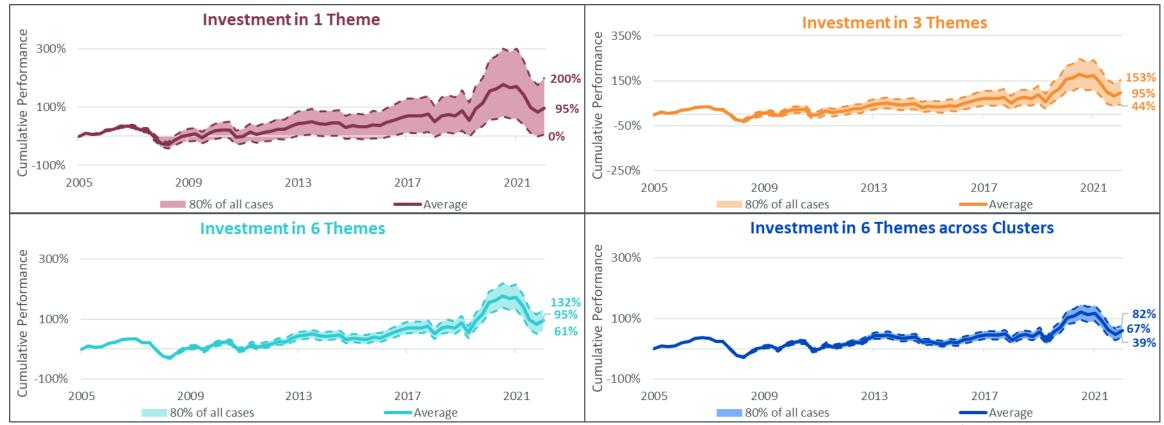
Strategically	Benefit from the potential long-term growth inherent to investing in world- changing megatrends Diversification between Themes is key to managing risks High Differentiation and Expertise in the selected funds are key to delivering long term results
---------------	--

Tactically

Benefit from the hype cycle that such investment themes can go through Clarity of Theme, Expertise and high Purity of Exposure in the selected funds are vital characteristics

Source: WisdomTree.

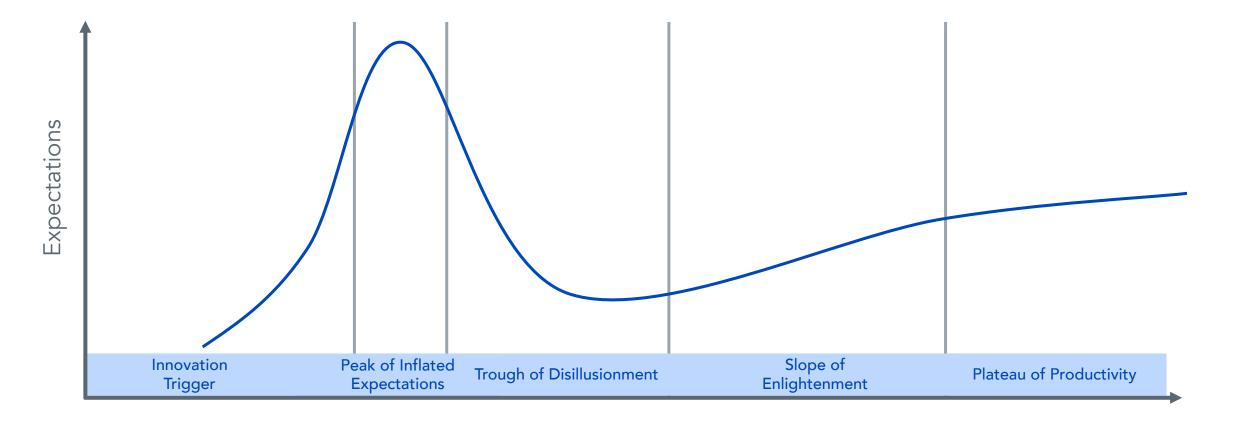
Strategic Investments benefit from the diversification across multiple specialised funds narrowing significantly the range of outcomes



Source: WisdomTree, Morningstar, Bloomberg. From December 2005 to December 2022. Returns are calculated in US dollars on a monthly basis. Each graph plots the average of the simulated cumulative performance of 10000 simulated portfolios. In each simulation, a group of investment Themes are picked randomly (one Theme, three Themes or six Themes in the respective graphs) every quarter. The monthly performance of the portfolio in each simulation is calculated as the average monthly performance of each of the Themes in the portfolio. The monthly performance of each investment Theme is calculated as the average monthly performance of every Europe-domiciled fund live at that point in time and classified in the Theme, as explained in appendix. **Historical performance is not an indication of future performance and any investments may go down in value.**

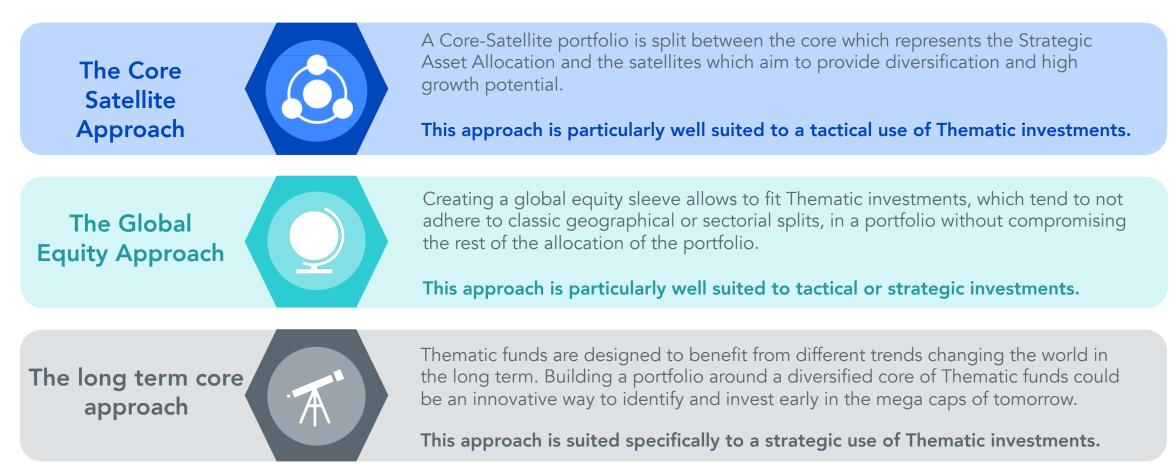
FOR FINANCIAL PROFESSIONAL USE ONLY

Tactical Thematic Investment: The Gartner Hype Cycle



Source: Gartner.

Three illustrative approaches to fit Thematic investments in a Portfolio



Source: WisdomTree. March 2023. For Illustrative Purposes Only.

5 parting thoughts on investing in Thematics

Temper excitement & hype with careful analysis to harness the power of a thematic investment

- 1. The WisdomTree Thematic Classification allows one to go from a veritable 'alphabet soup' of funds to something that can be tracked and analysed. We are looking forward to doing further analysis using the classification system.
- 2. While past performance or behaviour cannot tell us the future, investors should pause and test any strategies that appear to be 'too diversified'.
- 3. While the intuition and the expectation are that the revenue growth for companies in a Theme should be higher than that of the broad market, not all thematic funds focus on such high revenue growth companies.
- 4. While thematic investments are new and exciting, investors should embrace this excitement but try to ground it back in key investing principles that have existed in portfolio management for many decades such as diversification.
- 5. BEWARE OF FOMO (Fear Of Missing Out). Thematic investments are about tapping into the long-term potential of megatrends. It is not about chasing the next Tesla.

Source: WisdomTree.



Appendix

How to calculate the Performance of the different Themes ?

Please note that all performance of Themes, Sub-Clusters or Clusters are calculated directly from the net asset value of funds and ETFs. Performance is, therefore, net of fees.

+ Performance of a Theme

For any given Theme, we consider each month all the ETFs and open-ended funds classified in that specific Theme that have published a monthly return for that month in Morningstar. We then average all those monthly returns to compute the average monthly return for that Theme. So the monthly return for January 2020 for the Theme may include 19 funds, while the February 2020 return may comprise 21 funds (if two funds classified in that Theme have been launched in the meantime). By collating monthly returns for the Theme, we get the Theme's average historical performance.

Therefore, the Theme's average historical performance incorporates every ETF and open-ended fund that focused on this Theme. The Theme's average historical performance is not biased towards surviving funds or successful funds. Every fund alive in a given month is included irrespective of its survival in the future or its success. Investments that try to focus on multiple Themes and, therefore, classified either at Cluster or Sub-Cluster Level are not included.

+ Performance of a Sub-Cluster

For any given Sub-Cluster, we consider each month all the Themes that belong to this Sub-Cluster and calculate the average of the monthly returns of all those Themes in Morningstar (assuming that at least one fund in the Theme is live and therefore that the Theme has a monthly return). By collating monthly returns for the Sub-Cluster, we get the Sub-Cluster's average historical performance.

It is important to note that every fund included here focuses only on one Theme. Investments that try to focus on multiple Themes and, therefore, classified at Sub-Cluster Level are omitted.

+ Performance of a Cluster

For any given Cluster, we consider each month all the Themes that belong to this Cluster and calculate the average of the monthly returns of all those Themes in Morningstar (assuming that at least one fund in the Theme is live and, therefore, that the Theme has a monthly return). By collating monthly returns for the Cluster, we get the Cluster's average historical performance.

It is important to note that every fund included here focuses only on one Theme. Investments that try to focus on multiple Themes and, therefore, classified either at Cluster or Sub-Cluster Level are not included.

+ Performance of Diversified Thematics

We consider each month all the ETFs and Open-Ended Funds that belong to the Diversified Thematic Group that have published a monthly return for that month in Morningstar. We then average all those monthly returns to compute the average monthly return of the Diversified Thematic Group. By collating monthly returns for the Diversified Thematic Group, we get the Diversified Thematic Group's average historical performance.

Therefore, the Diversified Thematic Group average historical performance incorporates every ETF and open-ended fund that belongs to Diversified Thematic Group. Only investments that try to focus on multiple Clusters across the classification are therefore included here.

Source: WisdomTree.

Questions

For more information and insights please

visit:

Quality Dividend Growth: Growing your assets in all types of weather

wisdomtree.eu/global-quality-dividend-growth

wisdomtree.eu/blog

INSIGHTS & STRATEGIES -> ARTICLES WisdomTree Insights A diversified approach to commodities

wisdomtree.eu/broad-commodities



The educational guide to Exchange Traded Products (ETPs)

wisdomtree.eu/ETPedia



Disclaimer (1/2)

Marketing Communications issued in the European Economic Area ("EEA"): This document has been issued and approved by WisdomTree Ireland Limited, which is authorised and regulated by the Central Bank of Ireland.

Marketing Communications issued in jurisdictions outside of the EEA: This document has been issued and approved by WisdomTree UK Limited, which is authorised and regulated by the United Kingdom Financial Conduct Authority.

WisdomTree Ireland Limited and WisdomTree UK Limited are each referred to as "WisdomTree" (as applicable). Our Conflicts of Interest Policy and Inventory are available on request.

For professional clients only. The information contained in this document is for your general information only and is neither an offer for sale nor a solicitation of an offer to buy securities or shares. This document should not be used as the basis for any investment decision. Investments may go up or down in value and you may lose some or all of the amount invested. Past performance is not necessarily a guide to future performance. Any decision to invest should be based on the information contained in the appropriate prospectus and after seeking independent investment, tax and legal advice.

An investment in exchange-traded products ("ETPs") is dependent on the performance of the underlying index, less costs, but it is not expected to match that performance precisely. ETPs involve numerous risks including among others, general market risks relating to the relevant underlying index, credit risks on the provider of index swaps utilised in the ETP, exchange rate risks, interest rate risks, inflationary risks, liquidity risks and legal and regulatory risks.

The information contained on this document is not, and under no circumstances is to be construed as, an advertisement or any other step in furtherance of a public offering of shares in the United States or any province or territory thereof, where none of the issuers or their products are authorised or registered for distribution and where no prospectus of any of the issuers has been filed with any securities commission or regulatory authority. No document or information on this document should be taken, transmitted or distributed (directly or indirectly) into the United States. None of the issuers, nor any securities issued by them, have been or will be registered under the United States Securities Act of 1933 or the Investment Company Act of 1940 or qualified under any applicable state securities statutes.

This document may contain independent market commentary prepared by WisdomTree based on publicly available information. Although WisdomTree endeavours to ensure the accuracy of the content in this document, WisdomTree does not warrant or guarantee its accuracy or correctness. Any third party data providers used to source the information in this document make no warranties or representation of any kind relating to such data. Where WisdomTree has expressed its own opinions related to product or market activity, these views may change. Neither WisdomTree, nor any affiliate, nor any of their respective officers, directors, partners, or employees accepts any liability whatsoever for any direct or consequential loss arising from any use of this document or its contents.

Disclaimer (2/2)

This document may contain forward looking statements including statements regarding our belief or current expectations with regards to the performance of certain assets classes and/or sectors. Forward looking statements are subject to certain risks, uncertainties and assumptions. There can be no assurance that such statements will be accurate and actual results could differ materially from those anticipated in such statements. WisdomTree strongly recommends that you do not place undue reliance on these forward-looking statements.