


DISCLOSURES

- This material is provided for information only and is not an offer to sell or the solicitation of an offer to buy any financial instrument or asset class.
- This material does not and is not intended to take into account the particular financial conditions, investment objectives or requirements of individual customers. Before acting on this material, you should consider whether it is suitable for your particular circumstances and, as necessary, seek professional advice.
- The Small Exchange, Inc. is not affiliated with Interactive Brokers LLC, or any other FINRA broker-dealer.
- The information provided in this presentation is believed to be accurate, but the accuracy and completeness of the information is not guaranteed.
- Past performance is not indicative of future results.





Newest Product



Small Technology 60

\ STIX

Existing Products



Small Stocks 75 \ SM75

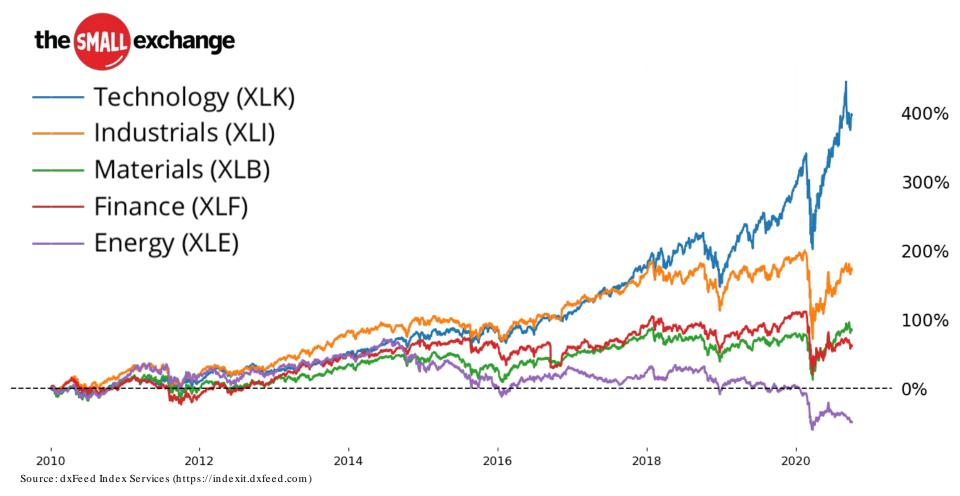


Small Metals

\ SPRE



Small US Dollar \ SFX

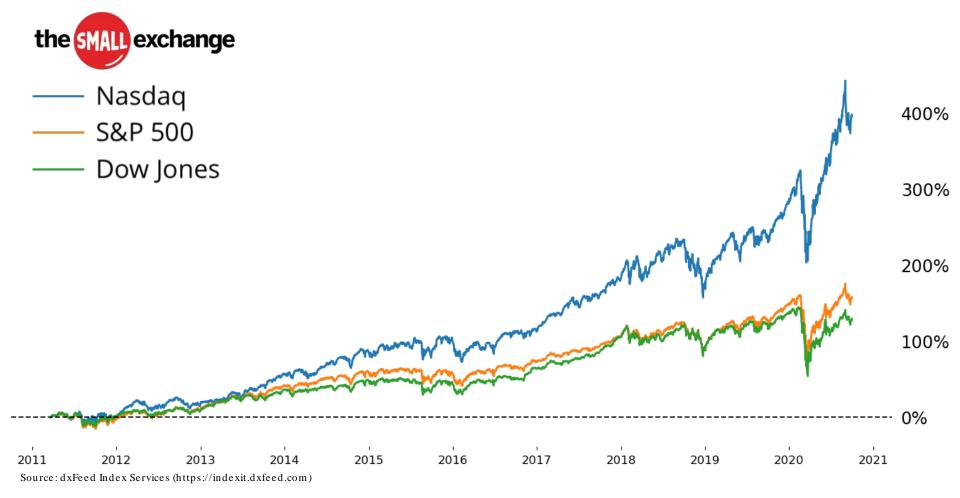


^{© 2020} Small Exchange, Inc. All rights reserved. Small Exchange, Inc. is a Designated Contract Market registered with the U.S. Commodity Futures Trading Commission.



Percentage of Technology Exposure		
Dow Jones	S&P 500	Nasdaq
21%	24%	45%

Source: Yahoo! Finance(https:// finance.yahoo.com)

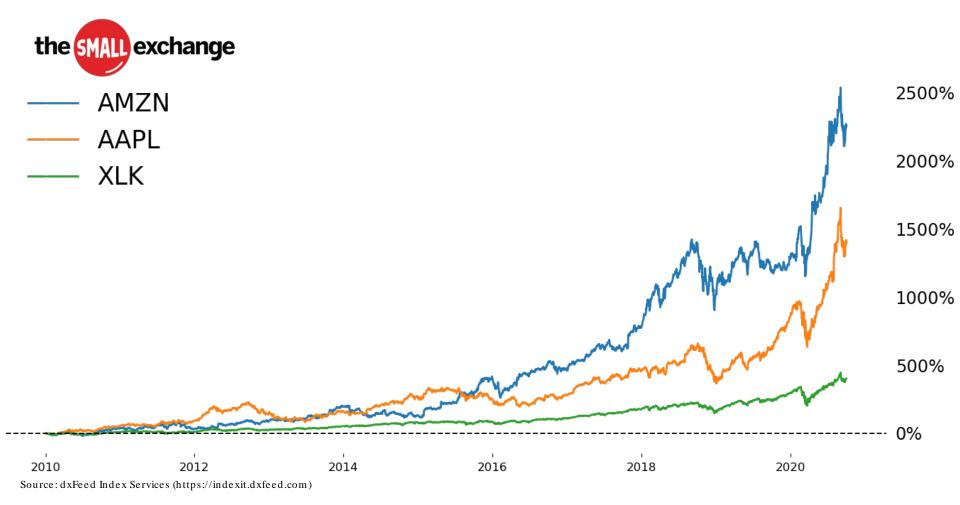


^{© 2020} Small Exchange, Inc. All rights reserved. Small Exchange, Inc. is a Designated Contract Market registered with the U.S. Commodity Futures Trading Commission.



Percentage of Apple Exposure		
Dow Jones S&P 500 Nasdaq		
10%	6%	14%

Source: Yahoo! Finance(https:// finance.yahoo.com)




^{© 2020} Small Exchange, Inc. All rights reserved. Small Exchange, Inc. is a Designated Contract Market registered with the U.S. Commodity Futures Trading Commission.

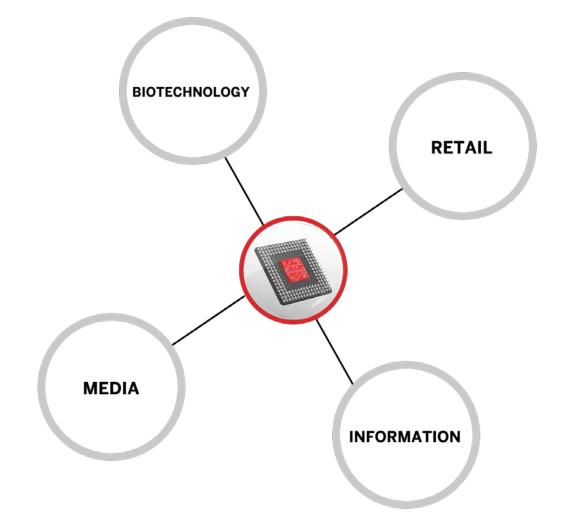


Price of Technology Stocks/ETFs		
XLK	AAPL	AMZN
\$115	\$115	\$3,100

^{*}As of 10/1/20



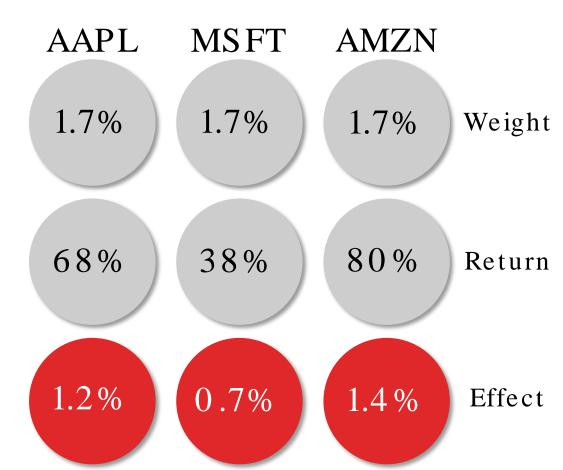






Infor	mation	R	etail	М	edia	Bio	logy
Symbol	Shares	Symbol	Shares	Symbol	Shares	Symbol	Shares
AAPL	0.002232	ACN	0.003872	ATVI	0.010192	ABBV	0.008071
ADBE	0.001824	AMZN	0.000292	BIDU	0.006341	ABT	0.008607
AMD	0.014392	BABA	0.003537	CMCSA	0.019962	ALXN	0.006540
AVGO	0.002578	CRM	0.004175	DIS	0.006826	AMGN	0.003270
csco	0.017222	EBAY	0.016163	EA	0.005995	BIIB	0.002880
IBM	0.006373	EXPE	0.009511	FB	0.003269	BMRN	0.006288
INTC	0.013091	FIS	0.005781	GOOGL	0.000548	ВМҮ	0.013836
MSFT	0.003999	FISV	0.007801	IQ	0.031909	GILD	0.010075
MU	0.015355	INTU	0.002726	NFLX	0.001720	ILMN	0.002116
NVDA	0.002107	JD	0.013310	NTES	0.001889	IMMU	0.021555
ORCL	0.014347	PYPL	0.004749	SNAP	0.034444	INCY	0.007405
QCOM	0.008788	SHOP	0.000886	SPOT	0.003375	MRNA	0.011763
SQ	0.007966	UBER	0.024164	TME	0.057474	REGN	0.001212
TSM	0.014111	V	0.004061	TWTR	0.023361	SGEN	0.004594
TXN	0.00625	w	0.003717	z	0.012538	VRTX	0.002661





*As of 10/1/20





*As of 10/1/20



Ratio and Correlation of STIX to:		
SM75	1:1	+0.80
MNQ	4:1	+0.95
MES	3:1	+0.90
MYM	3:1	+0.75
M2K	3:2	+0.75



Product Sizes:		
STIX	\$5,200	
MNQ	\$23,000	
MES	\$17,000	
MYM	\$14,000	
M2K	\$7,500	




Ratio and Correlation of		
	STIX to:	
QQQ	1:20	+0.95
XLK	1:40	+0.94
SMH	1:30	+0.94
XBI	1:45	+0.94
ARKK	1:55	+0.94



Approximate Margin for \$5,000 in Exposure:		
STIX	\$500	
QQQ	\$2,500	
SPY	\$2,500	
DIA \$2,500		
IWM	\$2,500	



The Small s are used to



Speculate on short-term action

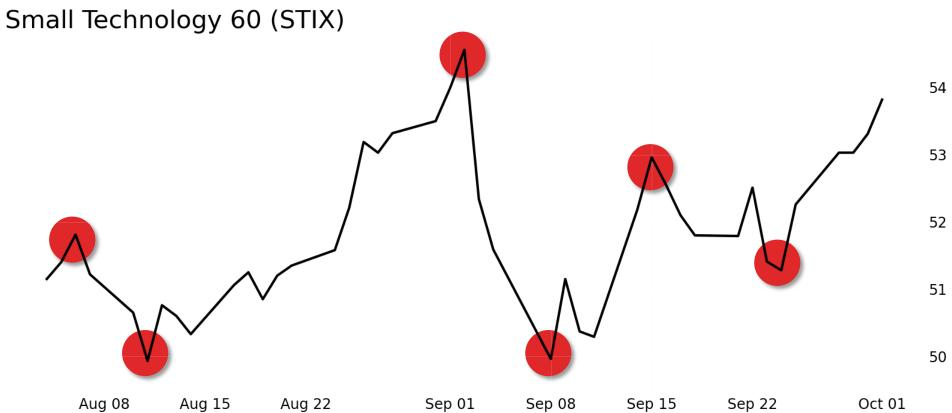


Invest in long-term direction

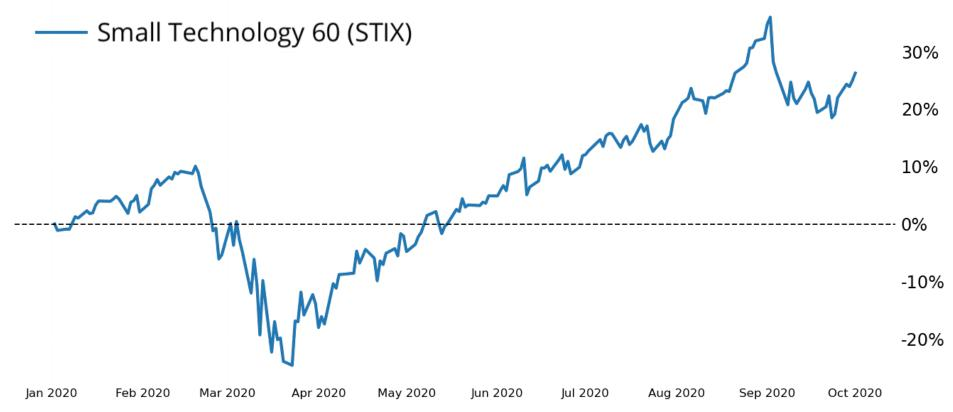


Hedge portfolios of any size or asset

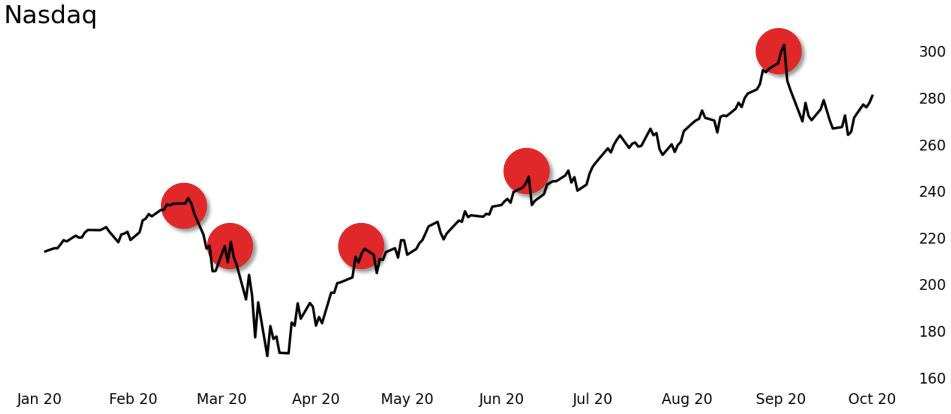












© 2020 Small Exchange, Inc. All rights reserved. Small Exchange, Inc. is a Designated Contract Market registered with the U.S. Commodity Futures Trading Commission.

